

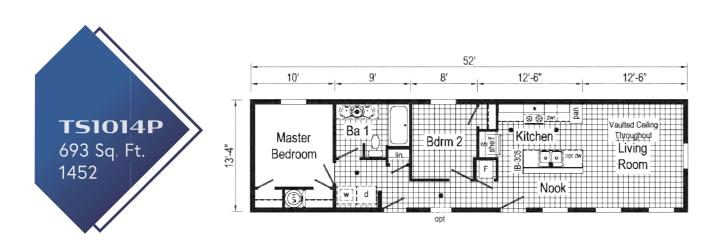
TABLE OF CONTENTS

Single Section

| 3 | TS1014P | 1452 |
|----|----------------|------|
| 3 | TS1015P | 1456 |
| 3 | TS1016P | 1456 |
| 4 | TS1005P | 1456 |
| 5 | TS1017P | 1460 |
| 5 | TS1018P | 1460 |
| 6 | TS1003P | 1466 |
| 6 | TS1001P | 1468 |
| 7 | TS1001P PHOTOS | |
| 8 | TS1019P | 1468 |
| 8 | TS1020P | 1472 |
| 9 | TS1002P | 1476 |
| 9 | TS1012V | 1668 |
| 10 | TS1004V | 1676 |

Multi Section

| 11 | TD1005P | 2844 |
|----|----------------|------|
| 11 | TD1006P | 2848 |
| 12 | TD1013P | 2848 |
| 12 | TD1015P | 2848 |
| 13 | TD1015P PHOTOS | |
| 14 | TD1007P | 2852 |
| 14 | TD1014P | 2852 |
| 15 | TD1001P | 2852 |
| 16 | TD1002P | 2856 |
| 16 | TD1010P | 2856 |
| 17 | TD1003P | 2860 |
| 17 | TD1011P | 2860 |
| 18 | TD1008P | 2868 |
| 18 | TD1012P | 2870 |
| 19 | TD1008P PHOTOS | |











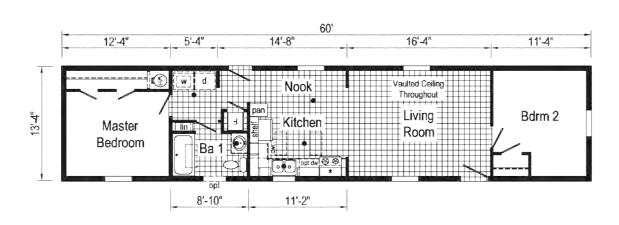




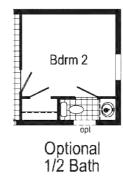




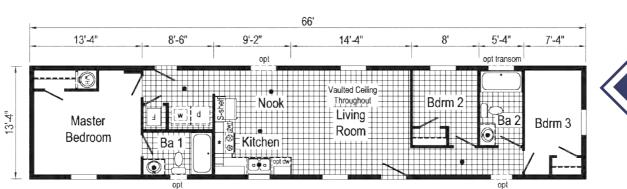
*Please use pictures for floorplan vision only. Decors and materials used are constantly changed and improved.





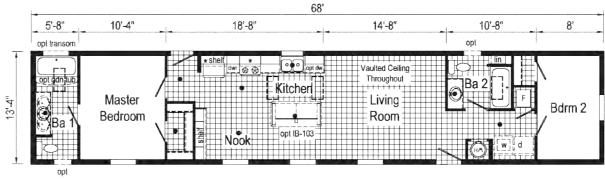


60' **TS1018P** 800 Sq. Ft. 1460 13'-4" 5'-4" 12'-4" 17' 12' © out ow ⊕ ⊗ o Vaulted Ceiling Throughout 13'-4" Master Living Nook Bedroom Bdrm 2 Room opt transom







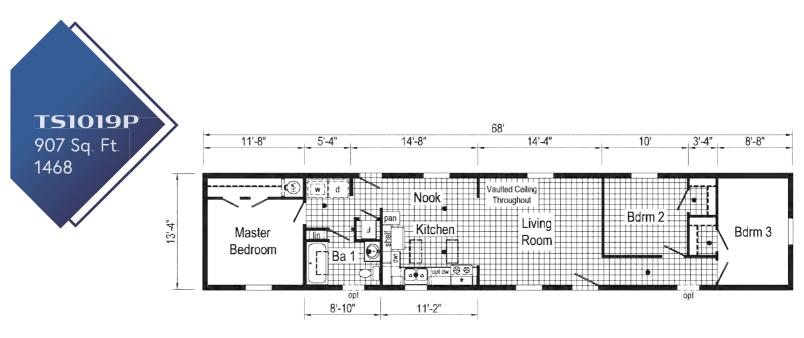


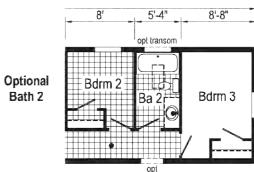


*Please use pictures for floorplan vision only. Decors and materials used are constantly changed and improved.

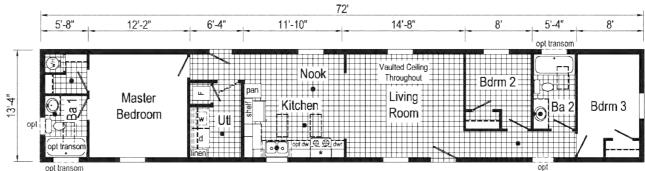
TS1001P PHOTOS



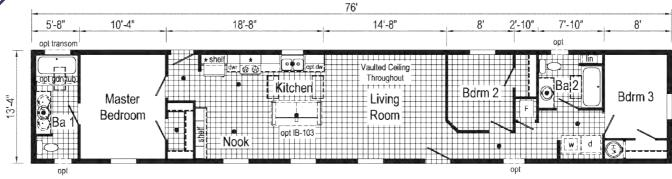


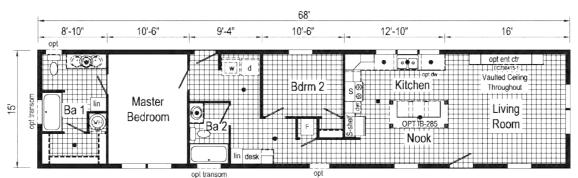








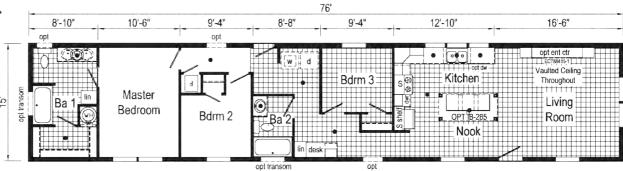


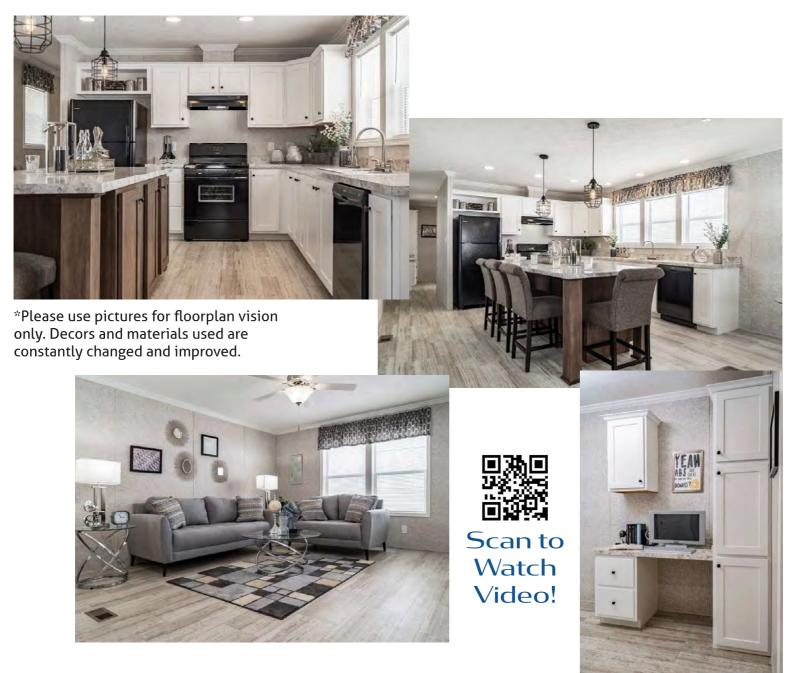


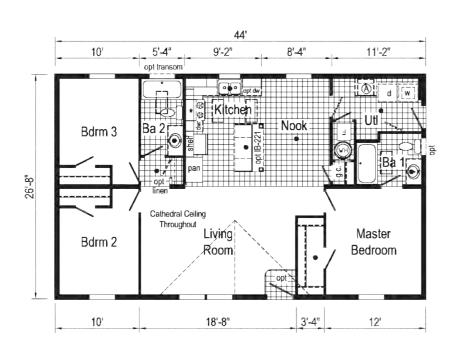





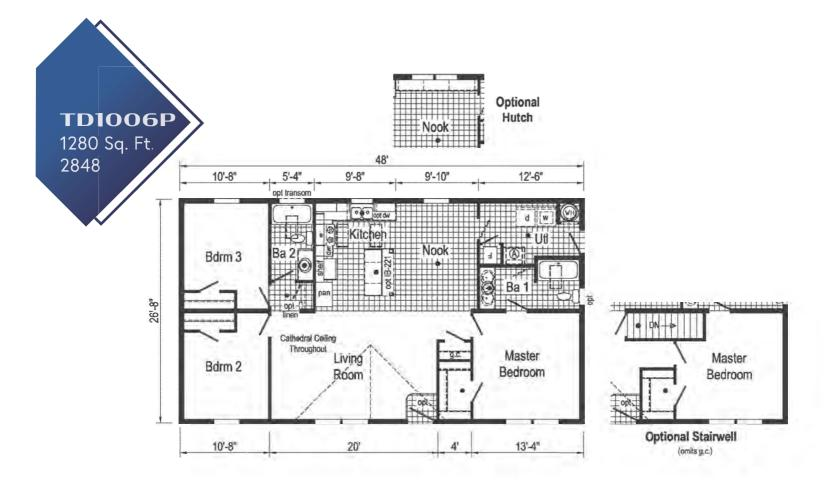




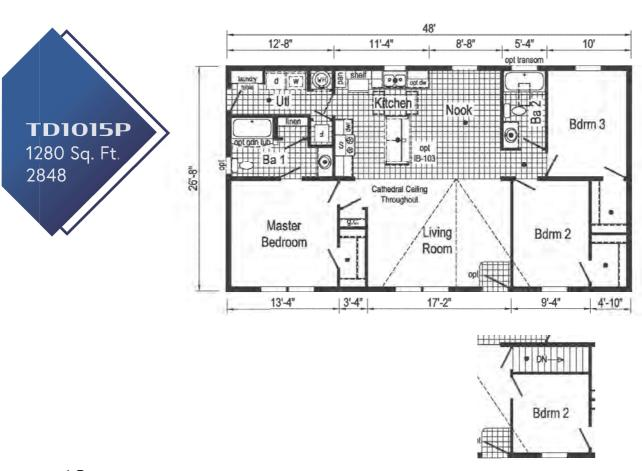















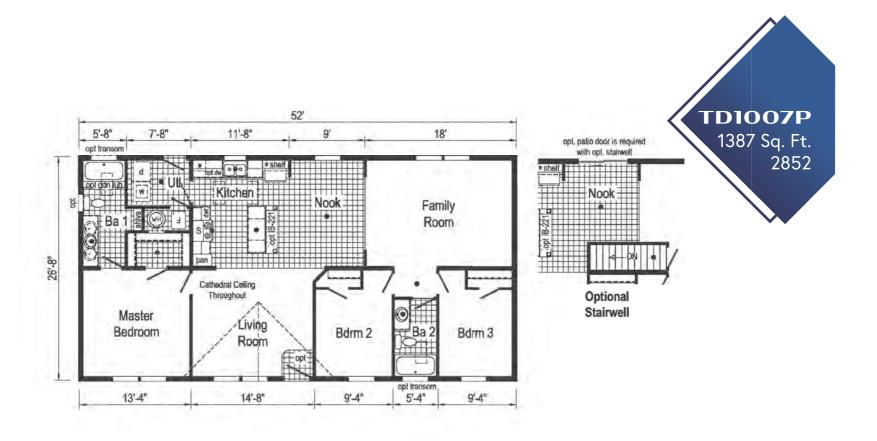


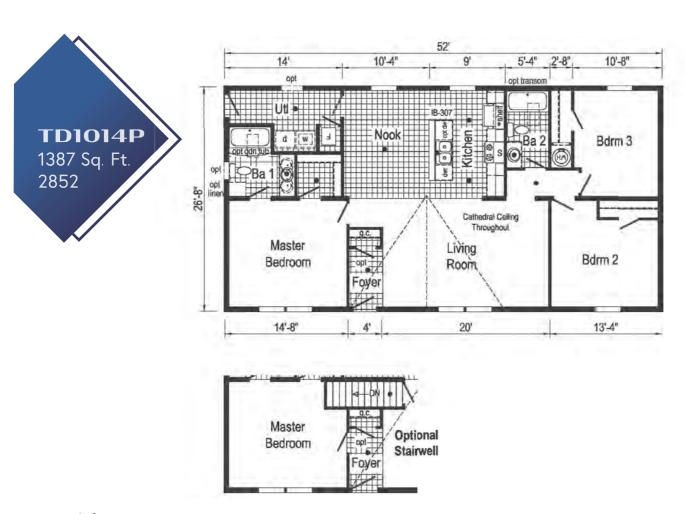
*Please use pictures for floorplan vision only. Decors and materials used are constantly changed and improved.










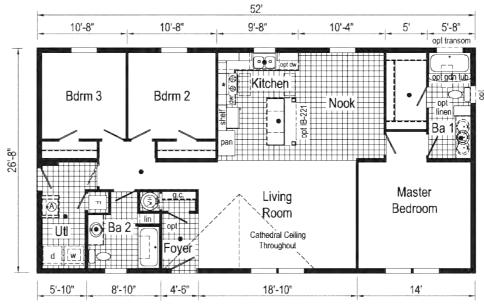




TD1001P 1387 Sq. Ft. 2852



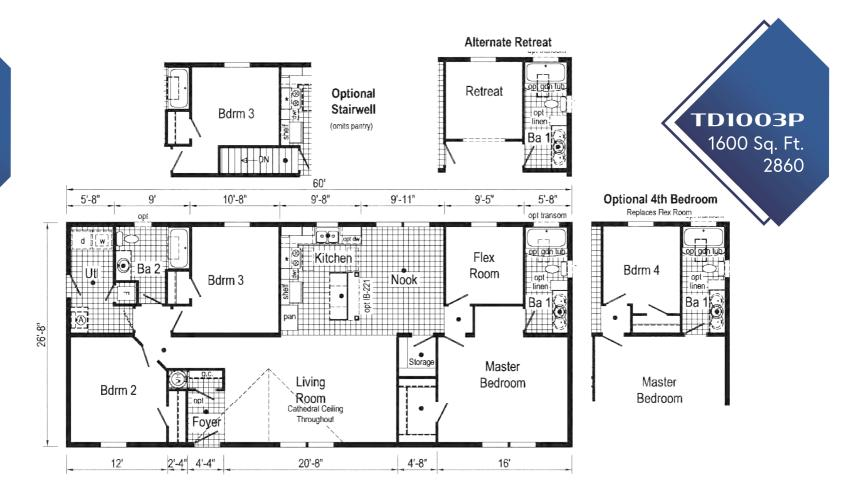


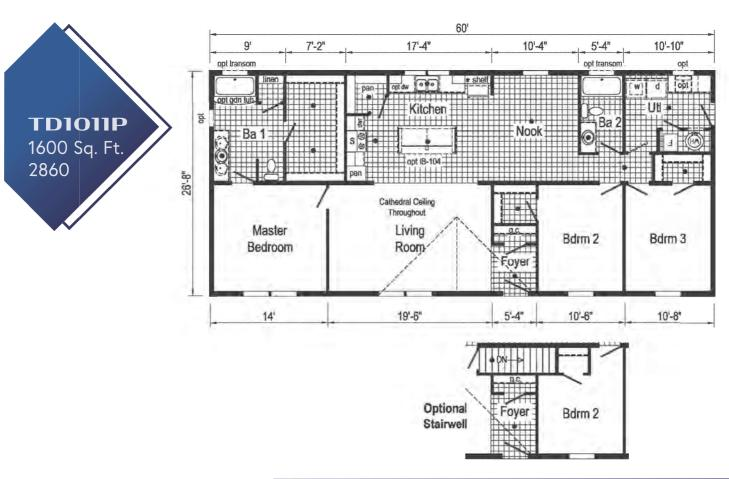


constantly changed and improved.



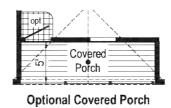




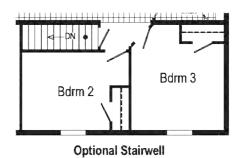












70' 10' 6'-2" 17'4" 20'-4" 5'-4" 10'-10" opt transom opt transom ot dw la Utl Kitchen Ba 2 g Family Ba 1 Nook Room opt IB-104 26'-8" Cathedral Ceiling Throughout Master Living Bdrm 2 Bdrm 4 Bedroom Room Bdrm 3 Foyer 14" 18'-4" 5'-4" 10'-4" 11'-4" 10'-8"

Optional

Stairwell



Bdrm 2

Foyer



Scan to Watch Video!

*Please use pictures for floorplan vision only. Decors and materials used are constantly changed and improved.





20898 Paint Blvd Shippenville, PA 16254 (814) 226-9210

www.commodore-pa.com







Your Independent Retailer is:







All descriptive representations of the products on production, accuracy cannot be guaranteed. The in this brochure ag